## **CRS** – Ceiling Radial Swirl Diffuser

#### Model: CRS

The Holyoake CRS range of Radial Swirl Diffusers have been designed to provide high quality indoor air diffusion. The CRS comprises of radial deflection blades that produce a circular airflow pattern with a very strong ceiling effect. This diffuser is ideal for VAV applications, because the ceiling effect is maintained for minimal through to very high flowrates.

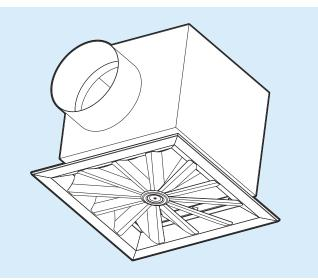
Ideal for large rooms, call centres and waiting rooms.

The CRS is able to achieve high room air diffusion quality due to the strong induction swirl pattern it produces. Strong induction draws room air up into the supply air flow path, which results in mixing at high level, reducing draughts and uneven temperature gradients.

#### Installation

Installation is simple due to the square lay-in type design. The diffuser can be placed into the T-Rail system quickly and easily and the supply duct attached. Alternatively the diffuser may be conventionally mounted, or held using one of the Holyoake mounting systems, such as the T-Rail Support Frame. The supply air can be fed vertically onto the back of the diffuser, or through a specifically designed side entry box.

#### Specifically Designed Swirl Inducing Side Entry Box



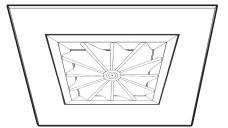
#### Construction

The CRS is constructed entirely from aluminium metal. It is a lightweight, but robust diffuser that can be fitted easily into the ceiling space.

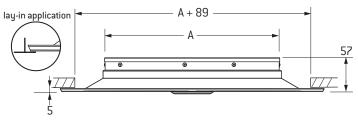
#### **Features**

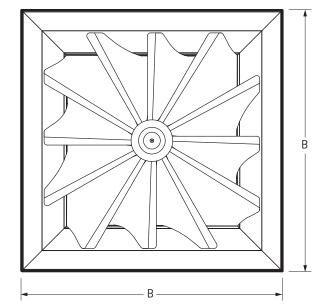
- Strong Ceiling Effect
- Radial Diffusion Pattern
- High Induction Swirl
- Easy Lay-in Installation
- Attractive Appearance

**Note:** The CRS300 can be mounted in a 595 x 595 panel for T-Rail mounting, see below.









	Sizes Available (Neck Size) (mm)			
	CRS300	CRS450		
A	295	445		
В	445	595		
	Weights in Kg.			
Diffuser	0.9	1.45		
CRS/Panel	2.00	N/A		
Galv Box	4	6.5		
Prem Box	1.5	2.5		

Due to a policy of continuous development and improvement the right is reserved to supply products which may differ slightly from those illustrated and described in this publication.

## Performance Data – CRS

### Model: CRS300 Ceiling Radial Swirl Diffuser

300		Nominal	Neck
	X 300		

Duct Size	Flowrate (I/s)	25	50	75	100	125	150	200
150	Static Pressure (Pa)	2	6	12	23	40	55	95
	Throw (m)	na - na - 0.8	na - 0.6 - 1.8	0.6 - 1.5 - 2.2	1.3 - 2.4 - 3.3	1.6 - 2.7 - 3.4	1.9 - 3.0 - 3.9	2.2 - 3.3 - 4.2
	NC			32	37	42	47	54
200	Static Pressure (Pa)	2	4	9	15	24	34	60
	Throw (m)	na - 0.45 - 0.75	na - 0.6 - 1.3	0.65 - 0.9 - 1.8	0.85 - 1.5 - 2.2	1.4 - 1.8 - 2.5	1.7 - 2.4 - 3.3	2.1 - 2.7 - 3.9
	NC			23	26	31	36	42
250	Static Pressure (Pa)	1	4	9	15	23	33	58
	Throw (m)	na - 0.3 - 0.7	0.4 - 0.7 - 1.0	0.6 - 0.9 - 1.8	0.9 - 1.2 - 2.0	1.4 - 1.8 - 2.5	1.6 - 2.4 - 3.0	2.0 - 2.6 - 3.9
	NC				24	29	34	40

#### Model: CRS450 Ceiling Radial Swirl Diffuser

## 450 x 450 Nominal Neck


Duct Size	Flowrate (I/s)	50	100	150	200	300	400	500	600
150	Static Pressure (Pa)	5	15	32					
	Throw (m)	na – na - 0.5	na – 0.6 – 1.2	0.3 - 1.0 - 1.8					
	NC	21	28	39					
	Static Pressure (Pa)	1	5	11	18	40	72		
200	Throw (m)	na — na — 0.3	na – 0.5 – 1.0	0.3 - 0.9 - 1.8	0.6 - 1.2 - 2.1	1.5 – 2.1 – 3.0	2.1 - 2.9 - 3.6		
	NC	22	26	32	36	47	56		
	Static Pressure (Pa)	1	2	5	8	19	33	51	
250	Throw (m)	na – na – 0.3	na – 0.5 – 1.0	0.3 - 0.9 - 1.8	0.6 - 1.2 - 2.1	1.5 - 2.0 - 3.0	2.1 - 2.7 - 3.6	2.1 - 3.0 - 4.2	
	NC	15	21	24	27	39	47	54	
	Static Pressure (Pa)	-	2	3	6	11	21	30	43
300	Throw (m)	-	0.2 - 0.5 - 1.0	0.3 - 0.9 - 1.8	0.6 - 1.1 - 2.1	1.4 - 2.0 - 3.0	2.1 - 2.3 - 3.6	2.1 - 3.0 - 4.2	2.5 - 3.6 - 4.6
	NC		17	22	23	34	41	48	53
350	Static Pressure (Pa)	-	1	2	5	10	17	26	41
	Throw (m)	-	0.2 - 0.5 - 1.0	0.3 - 0.8 - 1.8	0.6 - 1.1 - 2.1	1.1 - 1.8 - 3.0	1.8 - 2.3 - 3.3	1.8 - 3.0 - 4.2	2.5 – 3.6 – 4.6
	NC		14	21	23	31	38	46	51

#### Options CRSP

The CRS may be supplied with a perforated face plate to provided a less open appearance. See performance notes for the effect on the performance data.


CR	SP	Weights in Kg.		
$\Delta Ps$	x1.2		CRS300	CRS450
Throw	x 1.0	CRSP	0.83	1.31
NC	+3	'T' Rail Frame	0.46	0.64

#### Model: CRSP



### 'T' Rail Support Frame

Lay in application - Special 'T' Rail Frame Option available for Surface Mounted applications.



## Notes on Performance Data

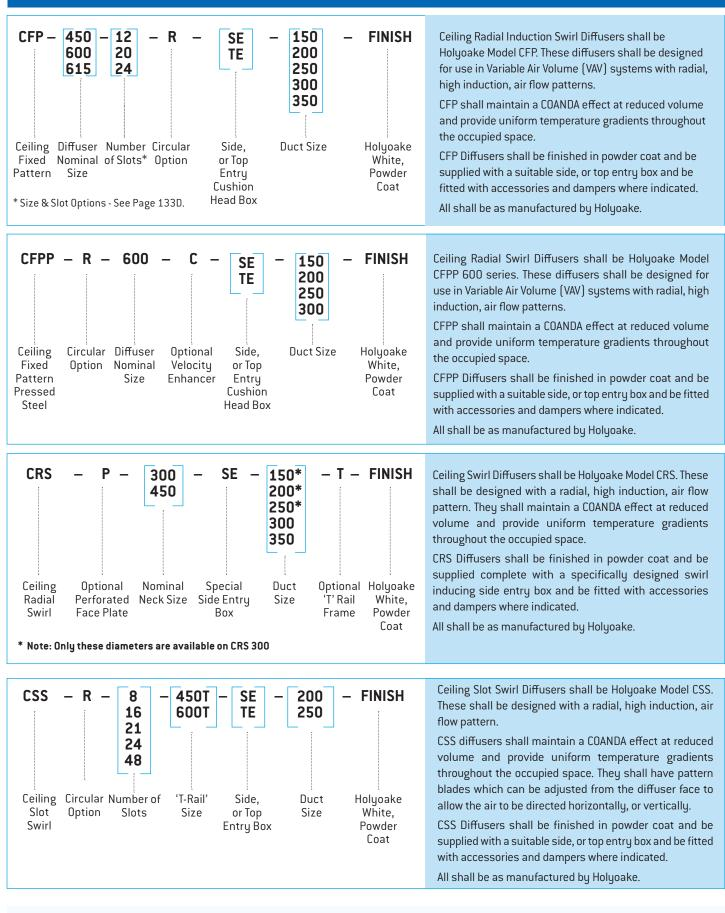
1. Performance data is based on a specifically designed side entry box.

- 2. Listed throw distances are to a terminal velocity (Vt) of 0.75 0.5 0.25 m/s.
- 3. The NC values are based on a room absorption of 10dB re  $10^{\cdot 12}\,\text{Watts}.$
- 4. "Duct Size' in tables above are plenum inlet sizes.

5. CRSP performance can be approximated by using the CRSP table.

# CFP, CFPP, CRS, & CSS

## Product Ordering Key and Suggested Specifications

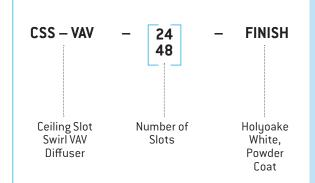


#### Note

All ceiling diffusers, seismic restraints are required, but not supplied.

# CSS - VAV

## Product Ordering Key and Suggested Specifications



Ceiling Slot Swirl VAV Diffusers shall be Holyoake Model CSS – VAV.

These shall be designed with a radial, high induction, air flow pattern, providing strong ceiling effect (COANDA) and be capable of handling a wide range of air flows.

Designed to control the temperature in an occupied space, by an externally controlled, pressure dependant damper.

Controlled by a room thermostat and building management system (supplied by others), the CSS – VAV has a specifically designed, curved edge, single blade control damper, positioned by a 24 V AC variable actuator, via a 0 – 10 V DC control signal. CSS – VAV Diffusers shall be finished in Powder Coat and are complete with a 'Premi-aire™' Pre-Insulated box, with a 250 mm diameter inlet spigot. All shall be as manufactured by Holyoake.

	Product Weights	Series CSS Product Weights			
Sizes Available	Weights in Kg	Sizes Available	Weights in Kg		
CSS8	1.3	CSSR615 21	3.35		
CSS16	2.4	CSSR615 24	3.35		
CSS21	2.5	CSSR615 48	3.45		
CSS24	2.5	450 GALV BOX	6.5		
CSS48	2.6	600 GALV BOX	6.5		
CSSR500 8	2.81	450 PREM BOX	2.1		
CSSR500 16	3.01	600 PREM BOX	2.7		
CSSR500 21	3.03	500 DIA GALV PLENUM	2.94		
CSSR615 8	3.05	615 DIA GALV PLENUM	3.14		
CSSR615 16	3.25				

Note: All ceiling diffusers, seismic restraints are required, but not supplied.