## CSS - Ceiling Slot Swirl Diffuser

#### Model: CSS

The Holyoake CSS range of Square and Round Face Ceiling Slot Swirl Diffusers have been designed to provide attractive, un-obtrusive, high quality indoor air diffusion. The CSS is comprised of slots in a radial angled pattern that produce a circular swirling airflow.

The CSS is able to achieve high room air diffusion quality, due to the swirling motion of the discharge. Strong Induction draws room air up into the supply air flow path, which results in mixing at high level, reducing draughts and uneven temperature gradients.

The airflow pattern from the CSS Ceiling Slot Swirl Diffuser can be easily adjusted from the diffuser face, without the need to access the rear of the diffuser. By rotating the pattern blades the airflow can be directed to an external (horizontal), reduced throw (horizontal), or vertical discharge swirl. It can also be used for exhaust situations by either removing the pattern blades, or adjusting them to the horizontal position.

Other directional airflow patterns can be achieved by blade adjustment, refer to your local Holyoake Branch.

#### **CSS Square Model Installation**

Installation is simple due to the square lay-in type design. The diffuser can be placed into a 'T-rail' system quickly and easily and the supply duct attached. The supply air can be fed vertically onto the back of the diffuser, or through a specifically designed side entry box. The inlet duct is available at 150, 200 or 250 mm diameter, see table on following page.

#### **CSSR Circular Model Installation**

Installation of this model is also made easy, when supplied with a Top Entry round cushion head plenum. The diffuser outer edge can be flush mounted against the ceiling surface.

#### **CSSF Fixed Model**

The CSSF is a fixed non-adjustable model of the CSS diffuser. The product still achieves the same high induction and ceiling effect as the adjustable model. Performance data is identical to CSS with pattern blades.

#### Construction

The CSS face plate is constructed of powder coated zinc coated steel (aluminium option available, contact your local Holyoake branch) and the air pattern elements from a tough UV stabilized and fire rated engineering polymer. These are available in white or black. They have a unique slightly convex profile which has been designed to maximize the free area, generate a strong ceiling effect and provide low noise operation over a wide range of flow rates.

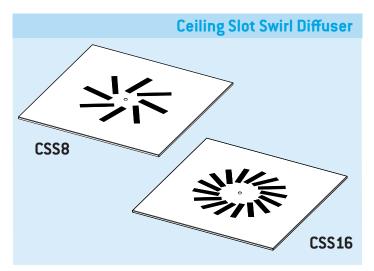
A part blanked Low Volume blade is also available for CSS16.


Nominal Square Face sizes of 295 x 295 mm for CSS8, 445 x 445 mm for CSS16 and CSS21; and 595 x 595 mm for all models are available, to lay in to 'T' Rail ceiling grids.

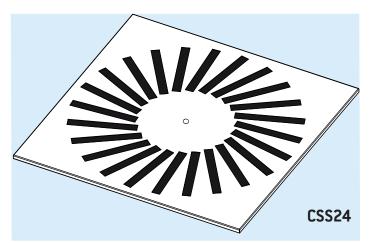
Nominal Circular Face models are available in 500 mm for CSS8, CSS16 and CSS21; and in 615 mm for all models.

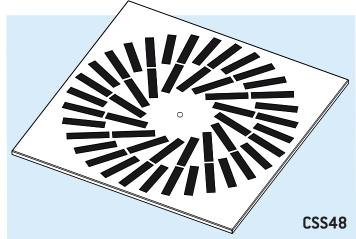
#### **Features**

- Unique Convex Profile Adjustable Pattern Blades.
- Infinite Range of Throw Patterns.
- Low Noise Operation.
- Strong Ceiling Effect.
- · High Induction Swirl.
- Easy Lay-in Installation.



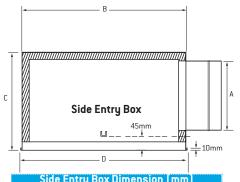






# Performance Data – CSS

#### **Dimensional Details**

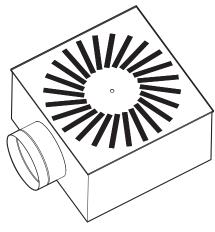


В	<del></del>
Α	
Nominal	
· ·	
	1
	100
////////	///////////////////////////////////////
	<i>W</i>
Top Entru Boy	M '
lop Elitig Box	/// ĭ
1.1	<i>W</i>
	/// 45 mm ⋅
	1 *
D	<b></b>
	1
	A

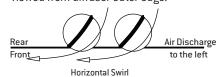
Side Entry Box Dimension (mm)									
Model	A	В	С	D	'T' RAIL				
CSS8	150	285	285	295	300 - 600				
					450 or 600				
CSS21	250	440	350	445	450 or 600				
CSS24	250	585	350	595	600				
CSS48	250	585	350	595	600				

Top Entry Box Dimension (mm)									
Model	A	В	С	D					
CSS8	150	477 or 592	150	500 or 615					
CSS16	200	477 or 592	150	500 or 615					
CSS21	250	477 or 592	150	500 or 615					
CSS24	250	592	150	615					
CSS48	250	592	150	615					

	Performance Data							
Model	Flowrate (I/s)	25	50	75	100	125	150	175
	Static Pressure (Pa)	8	26	56				
	Total Pressure (Pa)	11	32	61				
CSS8	0.75m/s	0.3	0.6	0.9				
	Throw (m) 0.50m/s	0.5	0.8	1.3				
	0.25m/s	0.8	1.4	1.9				
	NC	20	29	36				
	Static Pressure (Pa)	-	4	9	17	26	37	
	Total Pressure (Pa)	-	7	15	27	41	60	
CSS16	0.75m/s	-	N/A	0.4	0.7	0.8	0.9	
	Throw (m) 0.50m/s	-	0.5	0.6	1.0	1.1	1.4	
	0.25m/s	-	8.0	1.2	1.4	1.7	2.0	
	NC		-	21	28	35	39	
	Static Pressure (Pa)	-	3	7	18	23	28	33
	Total Pressure (Pa)	-	5	9	25	29	34	45
CSS21	0.75m/s	-	N/A	0.4	0.5	0.7	0.8	0.9
	Throw (m) 0.50m/s	-	0.6	0.7	0.9	1.1	1.3	1.5
	0.25m/s	-	1.0	1.4	1.7	1.9	2.1	2.4
	NC	-	-	21	27	33	36	38

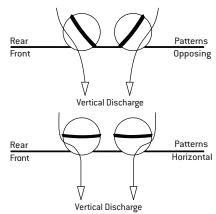


# **Adjustable Pattern Blade Settings** Viewed from diffuser outer edge.






Horizontal Swirl - Reduced Throws \* = 3-5 mm



						erforma	ince Dat	a							
Model	Flowrate (I/s)	25	50	75	100	125	150	175	200	225	250	275	300	350	400
	Static Pressure (Pa)	-	2	3	5	8	10	14	18	23	29	35	40		
	Total Pressure (Pa)	-	3	6	10	16	20	27	36	46	55	68	80		
CSS24	0.75m/s	-	N/A	N/A	N/A	0.6	0.8	1.1	1.4	1.7	2.0	2.2	2.4		
L3324	Throw (m) 0.50m/s	-	N/A	0.3	0.8	1.1	1.5	1.8	2.1	2.4	2.7	2.8	3.0		
	0.25m/s	-	0.8	1.2	1.4	2.1	2.3	2.7	3.0	3.3	3.5	3.7	3.9		
	NC	-	-	-	-	-	-	20	24	29	34	36	37		
	Static Pressure (Pa)	-	-	-	4	6	8	10	13	17	20	25	29	37	50
	Total Pressure (Pa)	-	-	-	9	12	17	23	29	37	44	53	63	86	120
CSS48	0.75m/s	-	-	-	0.7	0.8	1.1	1.4	1.5	1.7	2.0	2.3	2.6	2.9	3.4
	Throw (m) 0.50m/s	-	-	-	1.2	1.5	1.7	1.8	2.1	2.4	2.7	3.0	3.3	3.6	3.9
	0.25m/s	-	-	-	1.8	2.0	2.4	2.7	3.1	3.5	3.8	3.9	4.2	4.5	4.8
	NC	-	-	-	-	-	-	-	23	27	30	33	35	39	42

### **Notes on Performance Data**

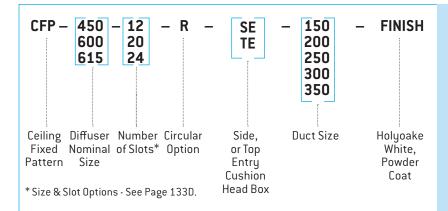
- 1. Pressure, Throw and NC values above, are based on a specifically designed side entry box, with spigot dimensions as table above.
- 2. Listed throw values refer to a terminal velocity of 0.75, 0.50 and 0.25 m/s.
- 3. NC values are based on a standard room attenuation of  $10 dB re 10^{-12} Watts$ .
- 4. Values less than NC20 not shown.
- $5.\,For \,larger\,panel\,sizes\,4\,way\,spider\,brackets\,can\,be\,provided.$
- 6. (CSS16 Only) For ultra low volume applications a special low volume blade is available. (When tested at  $10 \text{ l/s} \oplus 10^{\circ}\text{ C}$ , ceiling effect is maintained).
- 7. Product Weights are available on page 140D.





# CFP, CFPP, CRS, & CSS

## **Product Ordering Key and Suggested Specifications**

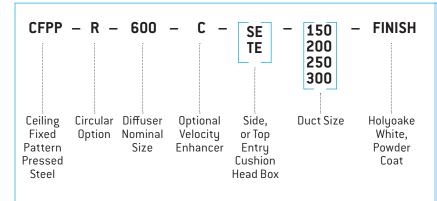


Ceiling Radial Induction Swirl Diffusers shall be Holyoake Model CFP. These diffusers shall be designed for use in Variable Air Volume (VAV) systems with radial, high induction, air flow patterns.

CFP shall maintain a COANDA effect at reduced volume and provide uniform temperature gradients throughout the occupied space.

CFP Diffusers shall be finished in powder coat and be supplied with a suitable side, or top entry box and be fitted with accessories and dampers where indicated.

All shall be as manufactured by Holyoake.

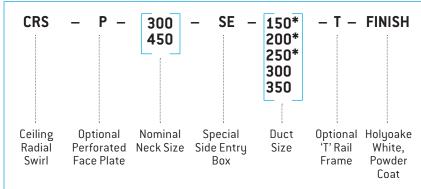


Ceiling Radial Swirl Diffusers shall be Holyoake Model CFPP 600 series. These diffusers shall be designed for use in Variable Air Volume (VAV) systems with radial, high induction, air flow patterns.

CFPP shall maintain a COANDA effect at reduced volume and provide uniform temperature gradients throughout the occupied space.

CFPP Diffusers shall be finished in powder coat and be supplied with a suitable side, or top entry box and be fitted with accessories and dampers where indicated.

All shall be as manufactured by Holyoake.

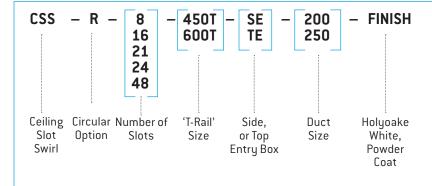


Ceiling Swirl Diffusers shall be Holyoake Model CRS. These shall be designed with a radial, high induction, air flow pattern. They shall maintain a COANDA effect at reduced volume and provide uniform temperature gradients throughout the occupied space.

CRS Diffusers shall be finished in powder coat and be supplied complete with a specifically designed swirl inducing side entry box and be fitted with accessories and dampers where indicated.

All shall be as manufactured by Holyoake.

\* Note: Only these diameters are available on CRS 300



Ceiling Slot Swirl Diffusers shall be Holyoake Model CSS. These shall be designed with a radial, high induction, air flow pattern.

CSS diffusers shall maintain a COANDA effect at reduced volume and provide uniform temperature gradients throughout the occupied space. They shall have pattern blades which can be adjusted from the diffuser face to allow the air to be directed horizontally, or vertically.

CSS Diffusers shall be finished in powder coat and be supplied with a suitable side, or top entry box and be fitted with accessories and dampers where indicated.

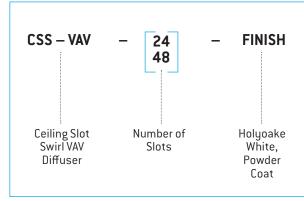
All shall be as manufactured by Holyoake.

#### Note

All ceiling diffusers, seismic restraints are required, but not supplied.

# **CSS - VAV**

### **Product Ordering Key and Suggested Specifications**



Ceiling Slot Swirl VAV Diffusers shall be Holyoake Model CSS – VAV.

These shall be designed with a radial, high induction, air flow pattern, providing strong ceiling effect (COANDA) and be capable of handling a wide range of air flows.

Designed to control the temperature in an occupied space, by an externally controlled, pressure dependant damper.

Controlled by a room thermostat and building management system (supplied by others), the CSS – VAV has a specifically designed, curved edge, single blade control damper, positioned by a 24 V AC variable actuator, via a 0-10 V DC control signal.

CSS – VAV Diffusers shall be finished in Powder Coat and are complete with a 'Premi-aire'" Pre-Insulated box, with a 250 mm diameter inlet spigot.

All shall be as manufactured by Holyoake.

Series CS	Series CSS Product Weights				
Sizes Available	Weights in Kg				
CSS8	1.3				
CSS16	2.4				
CSS21	2.5				
CSS24	2.5				
CSS48	2.6				
CSSR500 8	2.81				
CSSR500 16	3.01				
CSSR500 21	3.03				
CSSR615 8	3.05				
CSSR615 16	3.25				

Series CSS Product Weights					
Sizes Available	Weights in Kg				
CSSR615 21	3.35				
CSSR615 24	3.35				
CSSR615 48	3.45				
450 GALV BOX	6.5				
600 GALV BOX	6.5				
450 PREM BOX	2.1				
600 PREM BOX	2.7				
500 DIA GALV PLENUM	2.94				
615 DIA GALV PLENUM	3.14				

Note: All ceiling diffusers, seismic restraints are required, but not supplied.

140D